

FISCAL YEAR 2023 PMP Data Quarter One

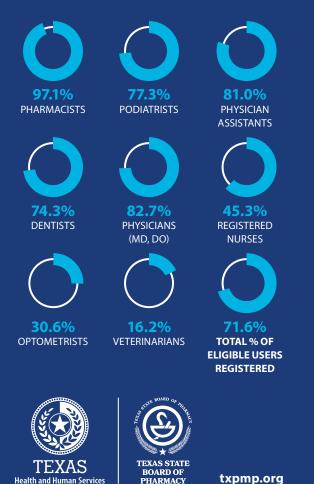
SEPTEMBER 01, 2022 - NOVEMBER 30, 2022



8,715,533 Controlled substances dispensed, as reported to the Texas Prescription Monitoring Program (PMP) in FY2023-Q1.

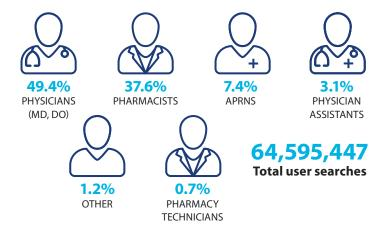
WHO IS REGISTERED TO USE THE PMP? % registered by license type

Numbers based on most recent agency data of active licenses in Texas, as of September, 2022.



WHO USES THE TEXAS PMP?

% of user searches by license type



TOP 5 CONTROLLED SUBSTANCES DISPENSED

Controlled substances			# of Rx	
HYDROCODONE				1,172,962
DEXTROAMPHETAMINE				911,672
TRAMADOL	-			846,489
ALPRAZOLAM				634,831
CODEINE				616,148

INTEGRATED ACCESS

Integration allows providers immediate access to the PMP through their Electronic Health Records (EHR).

20% FROM PMP AWARF WFB INTERFACE

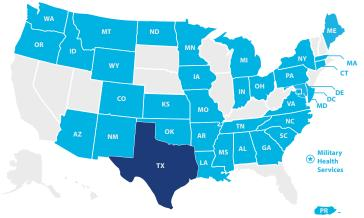
80%

52,159,209

Searches from an integrated EHR

PARTNER STATES

Texas partners with 36 other states, territories, and entities to share data via the PMP Interconnect.



FROM AN

INTEGRATED EHR